

Expert


ICD-10-CM Expert for Skilled Nursing Facilities and Inpatient Rehabilitation Facilities

The complete official code set

Codes valid from October 1, 2024 through September 30, 2025



optumcoding.com



Contents

	e ICD-10-CM Expert for Skilled Nursing Facilities ent Rehabilitation Facilities 2025iii	Chapte						
Introductioniii Ch								
What's New	for 2025iii	Chapte						
	Tableiii	Chapte						
10 Steps to 0	Correct Codingiii	Спарсе						
Official ICD-1	0-CM Guidelines for Coding and Reportingiii	Chapte						
	iii	Chapte						
	Diseases and Injuries iii	Chapte						
	m Table iii							
	Drugs and Chemicals iii	Chapte						
	Causes Indexiv							
	otations iv	Chapte						
Tabular List	of Diseases v							
	d Code Descriptionsv	Chapte						
	Notations v	Chapte						
	Volume to the state of the stat							
-	Notations vi	Chapte						
	Vi							
	rsvii	Apper						
-	el Notations viii	Append						
	viji	Append						
Illustrations.	viii	Append						
14/1 // NI	(Appeni						
	w for 2025 ix	Append						
	itesix	пррст						
Proprietary l	Jpdatesix	Appen						
	THE CORPORATION IN	Append						
	n Table of ICD-10-CM Codesx	Append						
10 Steps to	Correct Codingxii	Append						
		Append						
ICD-10-CM	Official Guidelines for							
Coding an	d ReportingCoding Guidelines-1	Append						
ICD-10-CM	Index to Diseases and Injuries1	Append						
		Append						
ICD-10-CM	Neoplasm Table343	''						
		Illustr						
ICD-10-CM	Table of Drugs and Chemicals362	Chapte						
ICD-10-CM	Index to External Causes412							
ICD-10-CM	Tabular List of Diseases and Injuries449							
Chapter 1.	Certain Infectious and Parasitic Diseases (AØØ-B99),							
Chapter 1.	U07.1, U09.9							
Chapter 2.	Neoplasms (CØØ-D49)							
Chapter 3.	Diseases of the Blood and Blood-forming							
chapter 5.	Organs and Certain Disorders Involving the	Chanta						
	Immune Mechanism (D5Ø-D89)517	Chapte						
Chapter 4.	Endocrine, Nutritional, and Metabolic Diseases (E00-E89)							
Chapter 5.	Mental, Behavioral and Neurodevelopmental							
	Disorders (FØ1-F99)555							
Chapter 6.	Diseases of the Nervous System (GØØ-G99)587							
Chapter 7.	Diseases of the Eye and Adnexa (HØØ-H59)611							
Chapter 8.	Diseases of the Ear and Mastoid Process (H6Ø-H95) 651							
Chapter 9.	Diseases of the Circulatory System (100-199)							
Chapter 3.	Diseases of the Respiratory System (JØØ-J99), UØ7.Ø 713							
Chapter 10.	Diseases of the Nespiratory System (X00-X95), 007.0713							

Chapter 12.	Diseases of the Skin and Subcutaneous Tis (LØØ-L99)	
Chapter 13.	Diseases of the Musculoskeletal System an Connective Tissue (MØØ-M99)	nd
Chapter 14.	Diseases of Genitourinary System (NØØ-N9	
Chapter 15.	Pregnancy, Childbirth, and the Puerperium (OØØ-O9A)	
Chapter 16.	Certain Conditions Originating in the Perir Period (PØØ-P96)	natal
Chapter 17.	Congenital Malformations, Deformations, Chromosomal Abnormalities (QØØ-Q99)	and
Chapter 18.	Symptoms, Signs, and Abnormal Clinical a Findings, Not Elsewhere Classified (RØØ-R9	nd Laboratory
Chapter 19.	Injury, Poisoning, and Certain Other Conse of External Causes (S00-T88)	equences
Chapter 20.	External Causes of Morbidity (VØØ-Y99)	
Chapter 21.	Factors Influencing Health Status and Con with Health Services (ZØØ-Z99)	
Chapter 22.	Codes for Special Purposes (UØØ-U85)	
Annendive	5	Annendives_1
	Valid 3-character ICD-10-CM Codes	
	Pharmacology List 2025	
	Z Codes for Long-Term Drug Use with Associated Drugs	
Appendix D:	Skilled Nursing Facility Patient-Driven Payment Mode	
Appendix E:	PDPM Comorbid Conditions	* *
	PDPM Return-to-Provider Code List	* *
Appendix G:	Skilled Nursing Facility Active Diagnosis List	Appendixes–32
Appendix H:	Inpatient Rehabilitation Facility Prospective Payment System (PPS)	/e
Appendix I:	IRF Impairment Group Codes	
Appendix J:	IRF Comorbid Conditions	
	Coding Issues for Long-Term Care (LTC)	
	15	
Chapter 3.	Diseases of the Blood and Blood-forming (and Certain Disorders Involving the Immu	
	Mechanism (D5Ø–D89)	
	Red Blood Cells	
	White Blood Cell	
	Platelet Coagulation	
	Spleen Anatomical Location and	mastrations 2
	External StructuresSpleen Interior Structures	
Chapter 4.	Endocrine, Nutritional, and Metabolic	
·	Diseases (EØØ–E89)	
	Endocrine System	
	ThyroidThyroid Glands	
	Pancreas	
	Anatomy of the Adrenal Gland	Illustrations-6
	Structure of an Ovary	
	Testis and Associated Structures Thymus	
	111y111u3	mustrati0115-0

iCD-10-CM 2025

Contents ICD-10-CM 2025

Contents					100 10 GM 2025
Chapter 6.	Diseases of the Nervous System		Chapter 11.	Diseases of the Digestive System	
	(GØØ–G99)Illust	trations-9		(KØØ–K95)	
	Brain Illust	trations-9		Digestive System	
	Cranial Nerves Illus			Omentum and Mesentery	Illustrations-30
	Peripheral Nervous System Illustr	ations-10		Peritoneum and Retroperitoneum	Illustrations-30
	Spinal Cord and Spinal Nerves Illustr	ations–11	Chapter 12.	Diseases of the Skin and Subcutaneous	
	Nerve Cell Illustr	ations–12		Tissue (LØØ–L99)	
	Trigeminal and Facial Nerve			Nail Anatomy	Illustrations-31
	BranchesIllustr	ations–12		Skin and Subcutaneous Tissue	Illustrations-31
Chapter 7.	Diseases of the Eye and Adnexa		Chapter 13.	Diseases of the Musculoskeletal System	
	(HØØ–H59) Illustr	ations–13		and Connective Tissue (MØØ-M99)	Illustrations-32
	Eye Illustr	ations–13		Bones and Joints	
	Posterior Pole of Globe/Flow of			Shoulder Anterior View	
	Aqueous Humor Illustr	ations–13		Shoulder Posterior View	Illustrations-33
	Lacrimal System Illustr	ations–14		Elbow Anterior View	Illustrations-33
	Eye Musculature Illustr	ations–14		Elbow Posterior View	
	Eyelid Structures Illustr	ations–14		Hand	
Chapter 8.	Diseases of the Ear and Mastoid			Hip Anterior View	
•	Process (H6Ø-H95) Illustr		Hip Posterior View		
	Ear Anatomy Illustr			Knee Anterior View	Illustrations-34
Chapter 9.	Diseases of the Circulatory			Knee Posterior View	Illustrations-34
	System (IØØ–I99)Illustr	ations–16		Foot	
	Anatomy of the Heart Illustr			Muscles	. Illustrations – 35
	Heart Cross Section Illustr	ations-16	Chapter 14.	Diseases of Genitourinary	
	Heart Valves Illustr	ations–17	'	System (NØØ–N99)	Illustrations-36
	Heart Conduction System Illustr			Urinary System	
	Coronary Arteries Illustr			Male Genitourinary System	
	Arteries Illustr	ations-19		Female Internal Genitalia	
	Veins Illustr			Female Genitourinary Tract Lateral	
	Internal Carotid and Vertebral			View	Illustrations-37
	Arteries and Branches Illustr		Chapter 15.	Pregnancy, Childbirth, and the	
	External Carotid Artery and Branches Illustr	ations–21		Puerperium (OØØ–O9A)	Illustrations-38
	Branches of Abdominal Aorta Illustr			Term Pregnancy – Single Gestation	
	Portal Venous Circulation Illustr			Twin Gestation–Dichorionic–	
	Lymphatic System Illustr	ations-23		Diamniotic (DI-DI)	Illustrations-38
	Axillary Lymph Nodes Illustr			Twin Gestation–Monochorionic–	
	Lymphatic System of Head and Neck Illustr	ations-24		Diamniotic (MO-DI)	Illustrations-39
	Lymphatic Capillaries Illustr	ations-25		Twin Gestation–Monochorionic–	
	Lymphatic Drainage Illustr	ations-25		Monoamniotic (MO-MO)	Illustrations-39
Chapter 10.	Diseases of the Respiratory		Chapter 19.	Injury, Poisoning, and Certain Other	
	System (JØØ–J99), UØ7.Ø Illustr		-	Consequences of External Causes	
	Respiratory System Illustr	ations-26		(SØØ-T88)	Illustrations-40
	Upper Respiratory SystemIllustr	ations-27		Types of Fractures	
	Lower Respiratory System Illustr			Salter-Harris Fracture Types	
	Paranasal Sinuses Illustr	ations-27		,,	
	Lung Segments Illustr				
	Alveoli Illustr	ations-28			

ii ICD-10-CM 2025

How to Use ICD-10-CM Expert for Skilled Nursing Facilities and Inpatient Rehabilitation Facilities 2025

Introduction

ICD-10-CM for Skilled Nursing Facilities and Inpatient Rehabilitation Facilities: The Complete Official Code Set is your definitive coding resource, combining the work of the National Center for Health Statistics (NCHS), Centers for Medicare and Medicaid Services (CMS), American Hospital Association (AHA), and Optum experts to provide the information you need for coding accuracy.

The International Classification of Diseases, 10th Revision, Clinical Modification (ICD-10-CM), is an adaptation of ICD-10, copyrighted by the World Health Organization (WHO). The development and maintenance of this clinical modification (CM) is the responsibility of the NCHS as authorized by WHO. Any new concepts added to ICD-10-CM are based on an established update process through the collaboration of WHO's Update and Revision Committee and the ICD-10-CM Coordination and Maintenance Committee.

In addition to the ICD-10-CM classification, other official government source information has been included in this manual. Depending on the source, updates to information may be annual or quarterly. This manual provides the most current information that was available at the time of publication. For updates to the source documents that may have occurred after this manual was published, please refer to the following:

 NCHS, International Classification of Diseases, Tenth Revision, Clinical Modification (ICD-10-CM)

https://www.cms.gov/medicare/icd-10/2024-icd-10-cm

- CMS Integrated Outpatient Code Editor (IOCE), version 24.2 https://www.cms.gov/Medicare/Coding/OutpatientCodeEdit/
 - https://www.cms.gov/Medicare/Coding/OutpatientCodeEdit OCEQtrReleaseSpecs.html
- CMS Skilled Nursing Facility Quality Reporting Program (SNF QRP)

https://www.cms.gov/Medicare/Quality-Initiatives-Patient-Assessment-Instruments/NursingHomeQualityInits/Skilled-Nursing-Facility-Quality-Reporting-Program/SNF-Quality-Reporting-Program-Overview.html

 CMS Skilled Nursing Facility Prospective Payment System (SNF PPS)

https://www.cms.gov/Medicare/Medicare-Fee-for-Service-Payment/SNFPPS/index.html

https://www.cms.gov/Medicare/Medicare-Fee-for-Service-Payment/SNFPPS/PDPM.html

 CMS Inpatient Rehabilitation Facility Prospective Payment System (IRF PPS)

https://www.cms.gov/Medicare/Medicare-Fee-for-Service-Payment/InpatientRehabFacPPS/index.html

https://www.cms.gov/Medicare/Medicare-Fee-for-Service-Payment/InpatientRehabFacPPS/IRFPAI.html

AHA Coding Clinics

https://www.codingclinicadvisor.com/

The official NCHS ICD-10-CM classification includes three main sections: the guidelines, the indexes, and the tabular list, all of which make up the bulk of this coding manual. To complement the classification, Optum's coding experts have incorporated Medicare-related coding edits and proprietary features, such as supplementary notations, coding tools, and appendixes, into a comprehensive and easy-to-use reference. This publication is organized as follows:

What's New for 2025

This section provides a high-level overview of the code changes made for FY 2024. The list of codes provided identifies new, revised, and deleted codes. Asterisked codes identify prior midyear changes that were made to the classification, effective April 1, 2023. All changes are based on an official addendum, provided by the NCHS.

Conversion Table

The conversion table was developed by NCHS to help facilitate data retrieval as new codes are added to the ICD-10-CM classification. This table provides a crosswalk from each FY 2024 new code to the equivalent code(s) assigned, prior to October 1, 2023, for that diagnosis or condition. Asterisked codes identify prior midyear additions, effective April 1, 2023. For the full conversion table, refer to the Conversion Table zip file at https://www.cms.gov/medicare/icd-10/2024-icd-10-cm.

10 Steps to Correct Coding

This step-by-step tutorial walks the coder through the process of finding the correct code — from locating the code in the official indexes to verifying the code in the tabular section — while following applicable conventions, guidelines, and instructional notes. Specific examples are provided with detailed explanations of each coding step along with advice for proper sequencing.

Official ICD-10-CM Guidelines for Coding and Reporting

This section provides the full official conventions and guidelines regulating the appropriate assignment and reporting of ICD-10-CM codes. These conventions and guidelines are published by the U.S. Department of Health and Human Services (DHHS) and approved by the cooperating parties (American Health Information Management Association [AHIMA], NCHS, Centers for Disease Control and Prevention [CDC], and the American Hospital Association [AHA]).

Indexes

Index to Diseases and Injuries

The Index to Diseases and Injuries is arranged in alphabetic order by terms specific to a disease, condition, illness, injury, eponym, or abbreviation as well as terms that describe circumstances other than a disease or injury that may require attention from a health care professional.

Neoplasm Table

The Neoplasm Table is arranged in alphabetic order by anatomical site. Codes are then listed in individual columns based upon the histological behavior (malignant, in situ, benign, uncertain, or unspecified) of the neoplasm.

Table of Drugs and Chemicals

The Table of Drugs and Chemicals is arranged in alphabetic order by the specific drug or chemical name. Codes are listed in individual columns based upon the associated intent (poisoning, adverse effect, or underdosing). **Note:** Drugs with an asterisk identify substances added to the table by Optum subject matter experts.

ICD-10-CM 2025

Chapter-Level Notations

Chapter-specific Guidelines with Coding Examples

Each chapter begins with the Official Guidelines for Coding and Reporting specific to that chapter, where provided. Coding examples specific to post-acute care settings have been provided to illustrate the coding and/or sequencing guidance in these guidelines.

Muscle and Tendon Table

ICD-10-CM categorizes certain muscles and tendons in the upper and lower extremities by their action (e.g., extension or flexion) as well as their anatomical location. The Muscle/Tendon table is provided at the beginning of chapter 13 and chapter 19 to help users when code selection depends on the action of the muscle and/or tendon.

Note: This table is not all-inclusive, and proper code assignment should be based on the provider's documentation.

Appendixes

The additional resources described below have been included as appendixes for this book. These resources further instruct the professional coder on the appropriate application of the ICD-10-CM code set.

Appendix A: Valid 3-character ICD-10-CM Codes

The user may consult this table to confirm that no further specificity, such as the use of 4th, 5th, 6th, or 7th characters or placeholders (X), is necessary. All ICD-10-CM codes that are valid at the three-character level are listed.

Appendix B: Pharmacology List 2025

This reference is a comprehensive but not all-inclusive list of pharmacological agents used to treat acute and/or chronic conditions. Drugs are listed in alphabetical order by their brand and/or generic names along with their drug action and indications for which they may commonly be prescribed. Some drugs have also been mapped to their appropriate Z code for long-term drug use.

Appendix C: Z Codes for Long-Term Drug Use with Associated Drugs

This resource correlates Z codes that are used to identify current long-term drug use with a list of drugs that are typically categorized to that class of drug.

Note: These tables are not all-inclusive but list some of the more commonly used drugs.

Appendix D: Skilled Nursing Facility Prospective Payment System Overview

To better classify residents for payment purposes and to ensure that residents' care needs are addressed. Medicare developed the Patient-Driven Payment Model (PDPM), which replaced the RUG-IV classification system. Payments are predominantly based on clinical characteristics instead of service provision. This resource describes the PDPM and its

elements, as well as how this classification system is used within the skilled nursing facility prospective payment system (SNF PPS).

Appendix E: PDPM Comorbid Conditions

This resource provides a comprehensive list of the ICD-10-CM codes that are considered comorbid conditions for the non-therapy ancillary (NTA) and the speech-language pathology (SLP) components of the PDPM.

Appendix F: PDPM Return-to-Provider Code List

This resource provides a comprehensive list of the ICD-10-CM codes that are *not* acceptable as the primary reason for SNF care. When one of these codes is listed as the primary diagnosis code on the minimum data set (MDS), the MDS should be returned to the provider to select an appropriate ICD-10-CM diagnosis code.

Appendix G: Skilled Nursing Facility Active Diagnosis List

This resource includes the minimum data set (MDS) data elements that capture the relevant diagnostic of surgical information needed to calculate one or more of the components in PDPM.

Appendix H: Inpatient Rehabilitation Facility Prospective Payment System (PPS)

The inpatient rehabilitation facility prospective payment system (IRF PPS) provides payment rates for rehabilitation facilities providing post-acute care for patients that require additional services to restore the patient's ability to live and work after a disabling injury or illness. This resource provides the CMS website that addresses changes to IRF-PAI, IRF Quality Reporting Program (QRP), and IRF PPS for FY 2024.

Appendix I: IRF Impairment Group Codes (Formerly Rehabilitation Impairment Categories (RIC))

This resource provides a list of all impairment group codes to which an etiologic diagnosis may be assigned.

Appendix J: IRF Comorbid Conditions (Formerly RIC Comorbid Conditions)

Certain conditions when listed as a secondary diagnosis during a rehabilitation admission may qualify that stay for payment adjustment. All diagnoses that are considered comorbid conditions are identified in this resource in addition to the payment tier associated with that diagnosis and any rehabilitation categories from which the comorbid condition would be exempt.

Appendix K: Coding Issues for Long-Term Care (LTC)

This resource identifies coding and reporting issues that may be encountered in the long-term (post-acute) care setting. Specific case scenarios along with the applicable ICD-10-CM code(s) and rationales are provided.

Illustrations

This section includes illustrations of normal anatomy with ICD-10-CM-specific terminology.

viii ICD-10-CM 2025

10 Steps to Correct Coding

Follow the 10 steps below to correctly code encounters for health care services.

Step 1: Identify the reason for the visit or encounter (i.e., a sign, symptom, diagnosis and/or condition).

The medical record documentation should accurately reflect the patient's condition, using terminology that includes specific diagnoses and symptoms or clearly states the reasons for the encounter.

Choosing the main term that best describes the reason chiefly responsible for the service provided is the most important step in coding. If symptoms are present and documented but a definitive diagnosis has not yet been determined, code the symptoms. For outpatient cases, do not code conditions that are referred to as "rule out," "suspected," "probable," or "questionable." Diagnoses often are not established at the time of the initial encounter/visit and may require two or more visits to be established. Code only what is documented in the available outpatient records and only to the highest degree of certainty known at the time of the patient's visit. For inpatient medical records, uncertain diagnoses may be reported if documented at the time of discharge.

Step 2: After selecting the reason for the encounter, consult the alphabetic index.

The most critical rule is to begin code selection in the alphabetic index. Never turn first to the tabular list. The index provides cross-references, essential and nonessential modifiers, and other instructional notations that may not be found in the tabular list.

Step 3: Locate the main term entry.

The alphabetic index lists conditions, which may be expressed as no uns or eponyms, with critical use of adjectives. Some conditions known by several names have multiple main entries. Reasons for encounters may be located under general terms such as admission, encounter, and examination. Other general terms such as history, status (post), or presence (of) can be used to locate other factors influencing health.

Step 4: Scan subterm entries.

Scan the subterm entries, as appropriate, being sure to review continued lines and additional subterms that may appear in the next column or on the next page. Shaded vertical guidelines in the index indicate the indentation level for each subterm in relation to the main terms.

Step 5: Pay close attention to index instructions.

- Parentheses () enclose nonessential modifiers, terms that are supplementary words or explanatory information that may or may not appear in the diagnostic statement and do not affect code selection.
- Brackets [] enclose manifestation codes that can be used only as secondary codes to the underlying condition code immediately preceding it. If used, manifestation codes must be reported with the appropriate etiology codes.
- Default codes are listed next to the main term and represent the condition most commonly associated with the main term or the unspecified code for the main term.
- "See" cross-references, identified by italicized type and "code by" cross-references indicate that another term must be referenced to locate the correct code.
- "See also" cross-references, identified by italicized type, provide alternative terms that may be useful to look up but are not mandatory.
- "Omit code" cross-references identify instances when a code is not applicable depending on the condition being coded.
- "With" subterms are listed out of alphabetic order and identify a presumed causal relationship between the two conditions they link.

- "Due to" subterms identify a relationship between the two conditions they link.
- "NEC," abbreviation for "not elsewhere classified," follows some main terms or subterms and indicates that there is no specific code for the condition even though the medical documentation may be very specific.
- "NOS," abbreviation for "not otherwise specified," follows some main terms or subterms and is the equivalent of unspecified; NOS signifies that the information in the medical record is insufficient for assigning a more specific code.
- Following references help coders locate alphanumeric codes that are out of sequence in the tabular section.
- Check-additional-character symbols flag codes that require additional characters to make the code valid; the characters available to complete the code should be verified in the tabular section.

Step 6: Choose a potential code and locate it in the tabular list.

To prevent coding errors, always use both the alphabetic index (to identify a code) and the tabular list (to verify a code), as the index does not include the important instructional notes found in the tabular list. An added benefit of using the tabular list, which groups like things together, is that while looking at one code in the list, a coder might see a more specific one that would have been missed had the coder relied solely on the alphabetic index. Additionally, many of the codes require a fourth, fifth, sixth, or seventh character to be valid, and many of these characters can be found only in the tabular list.

Step 7: Read all instructional material in the tabular section.

The coder must follow any Includes, Excludes 1 and Excludes 2 notes, and other instructional notes, such as "Code first" and "Use additional code," listed in the tabular list for the chapter, category, subcategory, and subclassification levels of code selection that direct the coder to use a different or additional code. Any codes in the tabular range AØØ.Ø–T88.9, ZØØ–Z99.8, and UØØ–U85 may be used to identify the diagnostic reason for the encounter. The tabular list encompasses many codes describing disease and injury classifications (e.g., infectious and parasitic diseases, neoplasms, symptoms, nervous and circulatory system, etc.).

Codes that describe symptoms and signs, as opposed to definitive diagnoses, should be reported when an established diagnosis has not been made (confirmed) by the physician. Chapter 18 of the ICD-10-CM code book, "Symptoms, Signs, and Abnormal Clinical and Laboratory Findings, Not Elsewhere Classified" (codes RØØ–R99), contains many, but not all, codes for symptoms.

ICD-10-CM classifies encounters with health care providers for circumstances other than a disease or injury in chapter 21, "Factors Influencing Health Status and Contact with Health Services" (codes ZØØ–Z99). Circumstances other than a disease or injury often are recorded as chiefly responsible for the encounter.

A code is invalid if it does not include the full number of characters (greatest level of specificity) required. Codes in ICD-10-CM can contain from three to seven alphanumeric characters. A three-character code is to be used only if the category is not further subdivided into four-, five-, six-, or seven-character codes. Placeholder character X is used as part of an alphanumeric code to allow for future expansion and as a placeholder for empty characters in a code that requires a seventh character but has no fourth, fifth, or sixth character. Note that certain categories require seventh characters that apply to all codes in that category. Always check the category level for applicable seventh characters for that category.

xii ICD-10-CM 2025

Disorder		ICD-10-CM 2025
Disorder — continued	Disorder — continued	Disorder — continued
binocular — continued	bone — continued	cannabis use
movement — continued	continuity — continued	mild F12.10
convergence excess H51.12	specified type — <i>continued</i> vertebra M84.88	with cannabis intoxication delirium F12.121
insufficiency H51.11	density and structure M85.9	with perceptual disturbances F12.122
internuclear ophthalmoplegia — see Ophthalmo-	cyst — see also Cyst, bone, specified type NEC	without perceptual disturbances F12.129
plegia, internuclear	aneurysmal — see Cyst, bone, aneurysmal	cannabis-induced
palsy of conjugate gaze H51.Ø	solitary — see Cyst, bone, solitary	anxiety disorder F12.180
specified type NEC H51.8	diffuse idiopathic skeletal hyperostosis — see	psychotic disorder F12.159
vision NEC — see Disorder, vision, binocular	Hyperostosis, ankylosing	sleep disorder F12.188
bipolar (I) seasonal) (type I) F31.9 and related due to a known physiological condition	fibrous dysplasia (monostotic) — see Dysplasia, fibrous. bone	in remission (early) (sustained) F12.11 moderate or severe F12.20
with	fluorosis — <i>see</i> Fluorosis, skeletal	with
manic features FØ6.33	hyperostosis of skull M85.2	cannabis intoxication
manic- or hypomanic-like episodes FØ6.33	osteitis condensans — see Osteitis, condensans	with perceptual disturbances F12.222
mixed features FØ6.34	specified type NEC M85.8- ✓	without perceptual disturbances F12.229
current (or most recent) episode	ankle M85.87- ☑	cannabis-induced
depressed F31.9	foot M85.87- ☑	anxiety disorder F12.280 psychotic disorder F12.259
with psychotic features F31.5 without psychotic features F31.30	forearm M85.83- ✓	sleep disorder F12.288
mild F31.31	hand M85.84- ☑	delirium F12.221
moderate F31.32	lower leg M85.86- ☑ multiple sites M85.89	in remission (early) (sustained) F12.21
severe (without psychotic features) F31.4	neck M85.88	carbohydrate
with psychotic features F31.5	rib M85.88	absorption, intestinal NEC E74.39
hypomanic F31.Ø	shoulder M85.81- ✓	metabolism (congenital) E74.9
manic F31.9 with psychotic features F31.2	skull M85.88	specified NEC E74.89 cardiac, functional I51.89
without psychotic features F31.10	thigh M85.85- ☑	carnitine metabolism E71.40
mild F31.11	upper arm M85.82- ✓	cartilage M94.9
moderate F31.12	vertebra M85.88	articular NEC — see Derangement, joint, articular
severe (without psychotic features)	development and growth NEC M89.2∅ carpus M89.24- ☑	cartilage
F31.13	clavicle M89.21-	chondrocalcinosis — see Chondrocalcinosis
with psychotic features F31.2	femur M89.25- ✓	specified type NEC M94.8X- ✓
mixed F31.60 mild F31.61	fibula M89.26- ☑	articular — see Derangement, joint, articular cartilage
moderate F31.62	finger M89.24- ☑	multiple sites M94.8XØ
severe (without psychotic features) F31.63	humerus M89.22- ☑	catatonia (due to known physiological condition) (with
with psychotic features F31.64	ilium M89.28	another mental disorder) FØ6.1
severe depression (without psychotic features)	ischium M89.28 metacarpus M89.24- ☑	catatonic
F31.4 with psychotic features F31.5	metatarsus M89.27- ✓	due to (secondary to) known physiological condition FØ6.1
II (type 2) F31.81	multiple sites M89.29	organic FØ6.1
in remission (currently) F31.70	neck M89.28	central auditory processing H93.25
in full remission	radius M89.23- ☑	cervical
most recent episode	rib M89.28 scapula M89.21- ▼	region NEC M53.82
depressed F31.76 hypomanic F31.72	skull M89.28	root (nerve) NEC G54.2 character NOS F6Ø.9
manic F31.74	tarsus M89.27- ►	childhood disintegrative NEC F84.3
mixed F31.78	tibia M89.26- ☑	cholesterol and bile acid metabolism E78.70
in partial remission	toe M89.27- ☑	Barth syndrome E78.71
most recent episode	ulna M89.23- ✓	other specified E78.79
depressed F31.75 hypomanic F31.71	vertebra M89.28	Smith-Lemli-Opitz syndrome E78.72 choroid H31.9
manic F31.73	specified type NEC M89.8X- brachial plexus G54.∅	atrophy — see Atrophy, choroid
mixed F31.77	branched-chain amino-acid metabolism E71.2	degeneration — see Degeneration, choroid
organic FØ6.3Ø	specified NEC E71.19	detachment — see Detachment, choroid
single manic episode F3Ø.9	breast N64.9	dystrophy — see Dystrophy, choroid
mild F30.11 moderate F30.12	agalactia — see Agalactia	hemorrhage — see Hemorrhage, choroid
severe (without psychotic symptoms) F3Ø.13	associated with lactation O92.70	rupture — see Rupture, choroid
with psychotic symptoms F30.2	specified NEC 092.79	scar — see Scar, chorioretinal solar retinopathy — see Retinopathy, solar
specified NEC F31.89	pregnancy O92.2Ø	specified type NEC H31.8
bladder N32.9	specified NEC 092.29	ciliary body — see Disorder, iris
functional NEC N31.9	puerperium O92.2Ø	degeneration — see Degeneration, ciliary body
in schistosomiasis B65.Ø [N33]	specified NEC 092.29	coagulation (factor) — see also Defect, coagulation
specified NEC N32.89 bleeding D68.9	cracked nipple — see Cracked nipple	D68.9
blood D75.9	galactorrhea — see Galactorrhea	newborn, transient P61.6
in congenital early syphilis A50.09 [D77]	hypogalactia O92.4 lactation disorder NEC O92.79	cocaine use
body dysmorphic F45.22	mastitis — see Mastitis	mild F14.10 with
boné M89.9	nipple infection — see Infection, nipple	amphetamine, cocaine, or other stimulant
continuity M84.9	retracted nipple — see Retraction, nipple	intoxication
specified type NEC M84.80	specified type NEC N64.89	with perceptual disturbances F14.122
ankle M84.87- ☑ fibula M84.86- ☑	Briquet's F45.0 bullous, in diseases classified elsewhere L14	without perceptual disturbances F14.129
foot M84.87- ☑	caffeine use	cocaine intoxication delirium F14.121 cocaine-induced
hand M84.84- ✓	mild	anxiety disorder F14.180
humerus M84.82- ✓	with	bipolar and related disorder F14.14
neck M84.88	caffeine-induced	depressive disorder F14.14
pelvis M84.859	anxiety disorder F15.180	obsessive-compulsive and related disor-
radius M84.83- ☑ rib M84.88	sleep disorder F15.182 moderate or severe	der F14.188
shoulder M84.81- ☑	with	psychotic disorder F14.159 sexual dysfunction F14.181
skull M84.88	caffeine-induced	sleep disorder F14.182
thigh M84.85- ☑	anxiety disorder F15.28Ø	in remission (early) (sustained) F14.11
tibia M84.86- ☑	sleep disorder F15.282	moderate or severe F14.20
ulna M84.83- ☑		

ICD-10-CM Tabular List of Diseases and Injuries

Chapter 1. Certain Infectious and Parasitic Diseases (AØØ-B99), UØ7.1, UØ9.9

Chapter-specific Guidelines with Coding Examples

The chapter-specific guidelines from the ICD-10-CM Official Guidelines for Coding and Reporting have been provided below. Along with these guidelines are coding examples, contained in the shaded boxes, that have been developed to help illustrate the coding and/or sequencing guidance found in these guidelines.

a. Human immunodeficiency virus (HIV) infections

1) Code only confirmed cases

Code only confirmed cases of HIV infection/illness. This is an exception to the hospital inpatient guideline Section II, H.

In this context, "confirmation" does not require documentation of positive serology or culture for HIV; the provider's diagnostic statement that the patient is HIV positive or has an HIV-related illness is sufficient.

Patient admitted with anemia with possible HIV infection

D64.9 Anemia, unspecified

Explanation: Only the anemia is coded in this scenario because it has not been confirmed that an HIV infection is present.

2) Selection and sequencing of HIV codes

(a) Patient admitted for HIV-related condition

If a patient is admitted for an HIV-related condition, the principal diagnosis should be B20, Human immunodeficiency virus [HIV] disease followed by additional diagnosis codes for all reported HIV-related conditions.

An exception to this guideline is if the reason for admission is hemolytic-uremic syndrome associated with HIV disease. Assign code D59.31, Infection-associated hemolytic-uremic syndrome, followed by code B20, Human immunodeficiency virus [HIV] disease.

HIV with PCP

B20 Human immunodeficiency virus [HIV] disease

B59 Pneumocystosis

Explanation: Pneumonia due to Pneumocystis carinii is an HIV-related condition, so the HIV diagnosis code is reported first, followed by the code for the pneumonia.

(b) Patient with HIV disease admitted for unrelated condition

If a patient with HIV disease is admitted for an unrelated condition (such as a traumatic injury), the code for the unrelated condition (e.g., the nature of injury code) should be the principal diagnosis. Other diagnoses would be B2Ø followed by additional diagnosis codes for all reported HIV-related conditions.

Unstable angina, native coronary artery atherosclerosis, HIV

125.110 Atherosclerotic heart disease of native coronary artery with unstable angina pectoris

B2Ø Human immunodeficiency virus [HIV] disease

Explanation: The arteriosclerotic coronary artery disease and the unstable angina are not related to HIV, so those conditions are reported first using a combination code, and HIV is reported secondarily.

(c) Whether the patient is newly diagnosed

Whether the patient is newly diagnosed or has had previous admissions/encounters for HIV conditions is irrelevant to the sequencing decision.

Newly diagnosed multiple cutaneous Kaposi's sarcoma lesions in previously diagnosed HIV disease

B2Ø Human immunodeficiency virus [HIV] disease

C46.Ø Kaposi's sarcoma of skin

Explanation: Even though the HIV was diagnosed on a previous encounter, it is still sequenced first when coded with an HIV-related condition. Kaposi's sarcoma is an HIV-related condition.

(d) Asymptomatic human immunodeficiency virus

Z21, Asymptomatic human immunodeficiency virus [HIV] infection status, is to be applied when the patient without any documentation of symptoms is listed as being "HIV positive," "known HIV," "HIV test positive," or similar terminology. Do not use this code if the term "AIDS" or "HIV disease" is used or if the patient is treated for any HIV-related illness or is described as having any condition(s) resulting from his/her HIV positive status; use B20 in these cases.

(e) Patients with inconclusive HIV serology

Patients with inconclusive HIV serology, but no definitive diagnosis or manifestations of the illness, may be assigned code R75, Inconclusive laboratory evidence of human immunodeficiency virus [HIV].

(f) Previously diagnosed HIV-related illness

Patients with any known prior diagnosis of an HIV-related illness should be coded to 820. Once a patient has developed an HIV-related illness, the patient should always be assigned code 820 on every subsequent admission/encounter. Patients previously diagnosed with any HIV illness (B20) should never be assigned to R75 or Z21, Asymptomatic human immuhodeficiency virus [HIV] infection status.

(g) HIV infection in pregnancy, childbirth and the puerperium

During pregnancy, childbirth or the puerperium, a patient admitted (or presenting for a health care encounter) because of an HIV-related illness should receive a principal diagnosis code of O98.7-, Human immunodeficiency [HIV] disease complicating pregnancy, childbirth and the puerperium, followed by B2Ø and the code(s) for the HIV-related illness(es). Codes from Chapter 15 always take sequencing priority.

Patients with asymptomatic HIV infection status admitted (or presenting for a health care encounter) during pregnancy, childbirth, or the puerperium should receive codes of O98.7- and Z21.

(h) Encounters for testing for HIV

If a patient is being seen to determine his/her HIV status, use code Z11.4/ Encounter for screening for human immunodeficiency virus [HIV]. Use additional codes for any associated high-risk behavior, if applicable.

If a patient with signs or symptoms is being seen for HIV testing, code the signs and symptoms. An additional counseling code Z71.7, Human immunodeficiency virus [HIV] counseling, may be used if counseling is provided during the encounter for the test.

When a patient returns to be informed of his/her HIV test results and the test result is negative, use code Z71.7, Human immunodeficiency virus [HIV] counseling.

If the results are positive, see previous guidelines and assign codes as appropriate.

(i) HIV managed by antiretroviral medication

If a patient with documented HIV disease, HIV-related illness or AIDS is currently managed on antiretroviral medications, assign code B2Ø, Human immunodeficiency virus [HIV] disease. Code Z79.899, Other long term (current) drug therapy, may be assigned as an additional code to identify the long-term (current) use of antiretroviral medications.

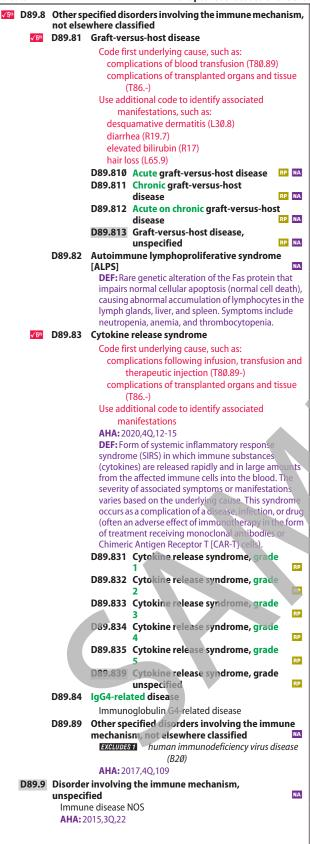
(j) Encounter for HIV Prophylaxis Measure

When a patient is seen for administration of pre-exposure prophylaxis medication for HIV, assign code Z29.81, Encounter for HIV pre-exposure prophylaxis. Pre-exposure prophylaxis (PrEP) is intended to prevent infection in people who are at risk for getting HIV through sex or injection drug use. Any risk factors for HIV should also be coded.

b. Infectious agents as the cause of diseases classified to other chapters

Certain infections are classified in chapters other than Chapter 1 and no organism is identified as part of the infection code. In these instances, it is necessary to use an additional code from Chapter 1 to identify the organism. A code from category B95, Streptococcus, Staphylococcus, and Enterococcus as the cause of diseases classified to other chapters, B96, Other bacterial agents as the cause of diseases classified to other chapters, or B97, Viral agents as the cause of diseases classified to other chapters, is to be used as an additional code to identify the organism. An instructional note will be found at the infection code advising that an additional organism code is required.

ICD-10-CM 2025 449



NA Non-therapy Ancillary Speech-Language Pathology

Chapter 5. Mental, Behavioral and Neurodevelopmental Disorders

Chapter 5. Mental, Behavioral and **Neurodevelopmental Disorders (FØ1-F99)**

[INCLUDES] disorders of psychological development

symptoms, signs and abnormal clinical laboratory findings, not EXCLUDES 2 elsewhere classified (RØØ-R99)

Chapter 5. Mental, Behavioral and Neurodevelopmental Disorders

This chapter contains the following blocks:

Mental disorders due to known physiological conditions

F1Ø-F19 Mental and behavioral disorders due to psychoactive substance use Schizophrenia, schizotypal, delusional, and other non-mood psychotic F2Ø-F29 disorders

F3Ø-F39

Mood [affective] disorders F4Ø-F48

Anxiety, dissociative, stress-related, somatoform and other nonpsychotic mental disorders

F5Ø-F59

Behavioral syndromes associated with physiological disturbances and physical factors

F60-F69 Disorders of adult personality and behavior

F7Ø-F79 Intellectual disabilities

F8Ø-F89 Pervasive and specific developmental disorders

F9Ø-F98 Behavioral and emotional disorders with onset usually occurring in

childhood and adolescence

F99 Unspecified mental disorder

Mental disorders due to known physiological conditions (FØ1-FØ9)

This block comprises a range of mental disorders grouped together on the basis of their having in common a demonstrable etiology in cerebral disease, brain injury, or other insult leading to cerebral dysfunction. The dysfunction may be primary, as in diseases, injuries, and insults that affect the brain directly and selectively; or secondary, as in systemic diseases and disorders that attack the brain only as one of the multiple organs or systems of the body that are involved.

Vascular dementia as a result of infarction of the brain due to vascular disease, including hypertensive cerebrovascular disease.

arteriosclerotic dementia

major neurocognitive disorder due to vascular disease multi-infarct dementia

Code first the underlying physiological condition or sequelae of cerebrovascular disease.

AHA: 2022,4Q,14-15

FØ1.5 Vascular dementia, unspecified severity

FØ1.5Ø Vascular dementia, unspecified severity, without behavioral disturbance, psychotic disturbance, mood disturbance, and anxiety

Major neurocognitive disorder due to vascular disease NOS

Vascular dementia NOS

AHA: 2021,2Q

FØ1.51 Vascular dementia, unspecified severity, with behavioral disturbance

.511 Vascular dementia, unspecified severity, with agitation

Major neurocognitive disorder due to vascular disease, unspecified severity, with aberrant motor behavior such as restlessness, rocking, pacing, or exit-seeking

Major neurocognitive disorder due to vascular disease, unspecified severity, with verbal or physical behaviors such as profanity, shouting, threatening, anger, aggression, combativeness, or violence

Vascular dementia, unspecified severity, with aberrant motor behavior such as restlessness, rocking, pacing, or exit-seeking

Vascular dementia, unspecified severity, with verbal or physical behaviors such as profanity, shouting, threatening, anger, aggression, combativeness, or violence

FØ1.518 Vascular dementia, unspecified severity, with other behavioral

disturbance

Major neurocognitive disorder due to vascular disease, unspecified severity, with behavioral disturbances such as sleep disturbance, social disinhibition, or sexual disinhibition

Vascular dementia, unspecified severity, with behavioral disturbances such as sleep disturbance, social disinhibition, or sexual disinhibition

Use additional code, if applicable, to identify wandering in vascular dementia (Z91.83)

FØ1.52 Vascular dementia, unspecified severity, with psychotic disturbance

Major neurocognitive disorder due to vascular disease, unspecified severity, with psychotic disturbance such as hallucinations, paranoia, spiciousness, or delusional state Vascular dementia, unspecified severity, with

psychotic disturbance such as hallucinations, paranoia, suspiciousness, or delusional state FØ1.53 Vascular dementia, unspecified severity, with mood

> Major neurocognitive disorder due to vascular disease, unspecified severity, with mood disturbance such as depression, apathy, or

Vascular dementia, unspecified severity, with mood disturbance such as depression, apathy, or anhedonia

FØ1.54 Vascular dementia, unspecified severity, with

Major neurocognitive disorder due to vascular disease, unspecified severity, with anxiety

Vascular dementia, mild

disturbance

EXCLUDES 1 mild neurocognitive disorder due to known physiological condition with or without behavioral disturbance (FØ6.7-)

Vascular dementia, mild, without behavioral disturbance, psychotic disturbance, mood disturbance, and anxiety RP A

Major neurocognitive disorder due to vascular disease, mild, NOS Vascular dementia, mild, NOS

√6th FØ1.A1 Vascular dementia, mild, with behavioral disturbance

FØ1.A11 Vascular dementia, mild, with agitation

Major neurocognitive disorder due to vascular disease, mild, with aberrant motor behavior such as restlessness, rocking, pacing, or exit-seeking

RP A

Major neurocognitive disorder due to vascular disease, mild, with verbal or physical behaviors such as profanity, shouting, threatening, anger, aggression, combativeness, or violence

Vascular dementia, mild, with aberrant motor behavior such as restlessness, rocking, pacing, or exit-seeking

Vascular dementia, mild, with verbal or physical behaviors such as profanity, shouting, threatening, anger, aggression, combativeness, or violence

✓	'5 th	G56.1	Other le	sions of median nerve				G57.22	Lesion of femoral nerve, left lower limb
			G56.10	Other lesions of median nerve, unspecified upper		/Eth	C = 7 2		Lesion of femoral nerve, bilateral lower limbs
			G56.11	Other lesions of median nerve, right upper limb		√ 9 ^m	u57.5		of lateral popliteal nerve eal nerve palsy
			G56.12	Other lesions of median nerve, left upper limb				AHA: 2	020,3Q,12
_	'5th	G56.2		Other lesions of median nerve, bilateral upper limbs fulnar nerve				G57.3Ø	Lesion of lateral popliteal nerve, unspecified lower limb
		G50.2		ılnar nerve palsy				G57.31	Lesion of lateral popliteal nerve, right lower limb
				Lesion of ulnar nerve, unspecified upper limb					Lesion of lateral popliteal nerve, left lower limb
				Lesion of ulnar nerve, right upper limb Lesion of ulnar nerve, left upper limb				G57.33	Lesion of lateral popliteal nerve, bilateral lower limbs
				Lesion of ulnar nerve, bilateral upper limbs		√5 th	G57.4		f medial popliteal nerve
✓	5 th	G56.3		f radial nerve				G57.4Ø	Lesion of medial popliteal nerve, unspecified lower limb
			G56.3Ø	Lesion of radial nerve, unspecified upper limb					Lesion of medial popliteal nerve, right lower limb
				Lesion of radial nerve, right upper limb					Lesion of medial popliteal nerve, left lower limb Lesion of medial popliteal nerve, bilateral lower
				Lesion of radial nerve, left upper limb Lesion of radial nerve, bilateral upper limbs				U37.43	limbs
✓	5 th	G56.4		ia of upper limb		√5 th	G57.5		unnel syndrome
				ex regional pain syndrome II of upper limb				G57.50	Tarsal tunnel syndrome, unspecified lower limb
			EXCLUDE	complex regional pain syndrome I of lower limb (G90.52-)					Tarsal tunnel syndrome, right lower limb
				complex regional pain syndrome I of upper limb					Tarsal tunnel syndrome, left lower limb Tarsal tunnel syndrome, bilateral lower limbs
				(G90.51-) complex regional pain syndrome II of lower limb		$\sqrt{5}$ th	G57.6		f plantar nerve
				(G57.7-)			4		n's metatarsalgia
				reflex sympathetic dystrophy of lower limb (G90.52-)				G57.60	Lesion of plantar nerve, unspecified lower limb
			G56.40	reflex sympathetic dystrophy of upper limb (G90.51-) Causalqia of unspecified upper limb					Lesion of plantar nerve, right lower limb
			G56.41	Causalgia of right upper limb					Lesion of plantar nerve, left lower limb Lesion of plantar nerve, bilateral lower limbs
				Causalgia of left upper limb Causalgia of bilateral upper limbs		$\sqrt{5}$ th	G57.7		ia of lower limb
✓	5 th	G56.8		pecified mononeuropathies of upper limb					ex regional pain syndrome II of lower limb
				gital neuroma of upper limb				<u> 13X(01(01))</u>	complex regional pain syndrome I of lower limb (G90.52-)
			G56.8Ø	Other specified mononeuropathies of unspecified upper limb					complex regional pain syndrome I of upper limb
			G56.81	Other specified mononeuropathies of right upper					(G90.51-) complex regional pain syndrome II of upper limb
			G56.82	limb Other specified mononeuropathies of left upper					(G56.4-)
				limb		7			reflex sympathetic dystrophy of lower limb (G90.52-) reflex sympathetic dystrophy of upper limb (G90.51-)
			G56.83	Other specified mononeuropathies of bilateral upper limbs				G57.7Ø	
✓	5 th	G56.9	-	fied mononeuropathy of upper limb					Causalgia of right lower limb
			G56.9Ø	Unspecified mononeuropathy of unspecified upper limb					Causalgia of left lower limb Causalgia of bilateral lower limbs
			G56.91	Unspecified mononeuropathy of right upper		$\sqrt{5}$ th	G57.8	Other sp	pecified mononeuropathies of lower limb
			G56.92	limb Unspecified mononeuropathy of left upper				Interdi G57.8 Ø	gital neuroma of lower limb Other specified mononeuropathies of unspecified
				limb				Q37.0D	lower limb
			G56.93	Unspecified mononeuropathy of bilateral upper limbs				G57.81	Other specified mononeuropathies of right lower limb
√4th G	57	Mono	neuropat	hies of lower limb				G57.82	Other specified mononeuropathies of left lower
		EXCLU	DES 1 CUI	rrent traumatic nerve disorder - see nerve injury by body				G57.83	limb Other specified mononeuropathies of bilateral
		АНА	2016,4Q,1	region 17-18		_			lower limbs
✓	5 th	G57.Ø	Lesion o	f sciatic nerve		√5 th	G57.9	•	fied mononeuropathy of lower limb Unspecified mononeuropathy of unspecified lower
				sciatica NOS (M54.3-) sciatica attributed to intervertebral disc disorder					limb
			EXCLUDE	(M511)					Unspecified mononeuropathy of right lower limb Unspecified mononeuropathy of left lower limb
			G57.ØØ	Lesion of sciatic nerve, unspecified lower limb					Unspecified mononeuropathy of bilateral lower
			G57.Ø1	Lesion of sciatic nerve, right lower limb			0.1		limbs
				Lesion of sciatic nerve, left lower limb	√4 th	G58			uropathies Ital neuropathy
✓	5 th	G57.1		Lesion of sciatic nerve, bilateral lower limbs a paresthetica					euritis multiplex
				cutaneous nerve of thigh syndrome					pecified mononeuropathies
			G57.10	Meralgia paresthetica, unspecified lower limb		G50			europathy, unspecified hy in diseases classified elsewhere
			G57.11	Meralgia paresthetica, right lower limb		JJ9		e first unde	erlying disease
				Meralgia paresthetica, left lower limb			EXCL		abetic mononeuropathy (EØ8-E13 with .41) philitic nerve paralysis (A52.19)
✓	5 th	G57.2		Meralgia paresthetica, bilateral lower limbs femoral nerve					philitic neuritis (A52.15) philitic neuritis (A52.15)
_	_			Lesion of femoral nerve, unspecified lower					berculous mononeuropathy (A17.83)
			G57 21	limb Lesion of femoral nerve, right lower limb					

Manifestation

					kili aliu Subcutalieous		
			L97.512	Non-pressure chronic ulcer of other part of right foot with fat layer exposed AHA: 2020,20,19			Non-pressure chronic ulcer of other part of right lower leg with necrosis of muscle
			L97.513	Non-pressure chronic ulcer of other part of right foot with necrosis of			Non-pressure chronic ulcer of other part of right lower leg with necrosis of bone
			L97.514	Non-pressure chronic ulcer of other part			Non-pressure chronic ulcer of other part
			L97.515	of right foot with necrosis of bone Non-pressure chronic ulcer of other part of right foot with muscle involvement			of right lower leg with muscle involvement without evidence of necrosis
			L97.516	without evidence of necrosis Non-pressure chronic ulcer of other part of right foot with bone involvement			Non-pressure chronic ulcer of other part of right lower leg with bone involvement without evidence of necrosis
			L97.518	without evidence of necrosis Non-pressure chronic ulcer of other part of right foot with other specified			Non-pressure chronic ulcer of other part of right lower leg with other specified severity
			L97.519	severity Non-pressure chronic ulcer of other part of right foot with unspecified			Non-pressure chronic ulcer of other part of right lower leg with unspecified severity
				severity	√6 th L97	7.82 Non-pres	sure chronic ulcer of other part of left
	√6 th	L97.52		ssure chronic ulcer of other part of left foot 020,1Q,12		lower leg L97.821	Non-pressure chronic ulcer of other part
				Non-pressure chronic ulcer of other part			of left lower leg limited to breakdown of skin
				of left foot limited to breakdown of skin		L97.822	Non-pressure chronic ulcer of other part of left lower leg with fat layer
			L97.522	Non-pressure chronic ulcer of other part of left foot with fat layer exposed		L97.823	exposed Non-pressure chronic ulcer of other part
			L97.523	AHA: 2020,2Q,19 Non-pressure chronic ulcer of other part			of left lower leg with necrosis of muscle
			L97.524	of left foot with necrosis of muscle Non-pressure chronic ulcer of other part		L97.824	Non-pressure chronic ulcer of other part of left lower leg with necrosis of
			L97.525	of left foot with necrosis of bone Non-pressure chronic ulcer of other part		L97.825	bone Non-pressure chronic ulcer of other part
				of left foot with muscle involvement without evidence of necrosis			of left lower leg with muscle involvement without evidence of necrosis
			L97.526	Non-pressure chronic ulcer of other part of left foot with bone involvement without evidence of necrosis		~	Non-pressure chronic ulcer of other part of left lower leg with bone involvement without evidence of necrosis
			L97.528	Non-pressure chronic ulcer of other part of left foot with other specified severity			Non-pressure chronic ulcer of other part of left lower leg with other specified severity
				Severity			
			L97.529	Non-pressure chronic ulcer of other part of left foot with unspecified			Non-pressure chronic ulcer of other part of left lower leg with unspecified
/Fth	107.0	Non nuo		of left foot with unspecified severity	Lozo Nu		of left lower leg with unspecified severity
√5 th		Non-pre L97.8ø	ssure chro	of left foot with unspecified severity onic ulcer of other part of lower leg sure chronic ulcer of other part of		n-pressure chro	of left lower leg with unspecified
√5 th			ssure chro Non-pres unspecifi	of left foot with unspecified severity onic ulcer of other part of lower leg sure chronic ulcer of other part of led lower leg		n-pressure chro 7.90 Non-press unspecific	of left lower leg with unspecified severity nic ulcer of unspecified part of lower leg sure chronic ulcer of unspecified part of ed lower leg
√5th			ssure chro Non-pres unspecifi L97.8ø1	of left foot with unspecified severity onic ulcer of other part of lower leg source chronic ulcer of other part of ied lower leg Non-pressure chronic ulcer of other part of unspecified lower leg limited to breakdown of skin		n-pressure chro 7.90 Non-pres unspecifi L97.901	of left lower leg with unspecified severity nic ulcer of unspecified part of lower leg sure chronic ulcer of unspecified part of
√5 th			ssure chro Non-pres unspecifi L97.8ø1	of left foot with unspecified severity onic ulcer of other part of lower leg soure chronic ulcer of other part of led lower leg Non-pressure chronic ulcer of other part of unspecified lower leg limited to breakdown of skin		n-pressure chro 7.90 Non-press unspecifi L97.901	of left lower leg with unspecified severity nic ulcer of unspecified part of lower leg sure chronic ulcer of unspecified part of ed lower leg Non-pressure chronic ulcer of unspecified part of unspecified lower leg limited to breakdown of skin
√5 th			ssure chro Non-pres unspecifi L97.8Ø1	of left foot with unspecified severity onic ulcer of other part of lower leg sture chronic ulcer of other part of ied lower leg Non-pressure chronic ulcer of other part of unspecified lower leg limited to breakdown of skin Non-pressure chronic ulcer of other part of unspecified lower leg with fat layer exposed Non-pressure chronic ulcer of other part of unspecified lower leg with fat layer exposed		n-pressure chro 7.90 Non-pressunspecific L97.901 L97.902 L97.903	of left lower leg with unspecified severity nic ulcer of unspecified part of lower leg sure chronic ulcer of unspecified part of ed lower leg Non-pressure chronic ulcer of unspecified part of unspecified lower leg limited to breakdown of skin Non-pressure chronic ulcer of unspecified part of unspecified lower leg with fat layer exposed Non-pressure chronic ulcer of unspecified part of unspecified lower leg with fat layer exposed Non-pressure chronic ulcer of unspecified
√ 5 th			ssure chro Non-pres unspecifi L97.8Ø1 L97.8Ø2 L97.8Ø3	of left foot with unspecified severity onic ulcer of other part of lower leg sure chronic ulcer of other part of ied lower leg Non-pressure chronic ulcer of other part of unspecified lower leg limited to breakdown of skin Non-pressure chronic ulcer of other part of unspecified lower leg with fat layer exposed Non-pressure chronic ulcer of other part of unspecified lower leg with necrosis of muscle		n-pressure chro 7.90 Non-press unspecific L97.901 L97.902 L97.903	of left lower leg with unspecified severity inc ulcer of unspecified part of lower leg sure chronic ulcer of unspecified part of ed lower leg Non-pressure chronic ulcer of unspecified part of unspecified lower leg limited to breakdown of skin Non-pressure chronic ulcer of unspecified part of unspecified lower leg with fat layer exposed Non-pressure chronic ulcer of unspecified part of unspecified lower leg with a lower leg with necrosis of muscle
√5 th			ssure chro Non-pres unspecifi L97.8Ø1 L97.8Ø2 L97.8Ø3	of left foot with unspecified severity onic ulcer of other part of lower leg source chronic ulcer of other part of ied lower leg Non-pressure chronic ulcer of other part of unspecified lower leg limited to breakdown of skin Non-pressure chronic ulcer of other part of unspecified lower leg with fat layer exposed Non-pressure chronic ulcer of other part of unspecified lower leg with necrosis of muscle Non-pressure chronic ulcer of other part of unspecified lower leg with necrosis of		n-pressure chro 7.90 Non-pressunspecific L97.901 L97.902 L97.903	of left lower leg with unspecified severity nic ulcer of unspecified part of lower leg sure chronic ulcer of unspecified part of ed lower leg Non-pressure chronic ulcer of unspecified part of unspecified lower leg limited to breakdown of skin Non-pressure chronic ulcer of unspecified part of unspecified lower leg with fat layer exposed Non-pressure chronic ulcer of unspecified part of unspecified lower leg with necrosis of muscle Non-pressure chronic ulcer of unspecified part of unspecified lower leg with
√5th			Non-pres unspecifi L97.801 L97.802 L97.803	of left foot with unspecified severity onic ulcer of other part of lower leg sure chronic ulcer of other part of ied lower leg Non-pressure chronic ulcer of other part of unspecified lower leg limited to breakdown of skin Non-pressure chronic ulcer of other part of unspecified lower leg with fat layer exposed Non-pressure chronic ulcer of other part of unspecified lower leg with necrosis of muscle Non-pressure chronic ulcer of other part of unspecified lower leg with necrosis of muscle Non-pressure chronic ulcer of other part of unspecified lower leg with necrosis of bone Non-pressure chronic ulcer of other part of unspecified lower leg with necrosis of bone		n-pressure chro 7.90 Non-press unspecific L97.901 L97.902 L97.903 L97.904	of left lower leg with unspecified severity inculcer of unspecified part of lower leg sure chronic ulcer of unspecified part of ed lower leg Non-pressure chronic ulcer of unspecified part of unspecified lower leg limited to breakdown of skin Non-pressure chronic ulcer of unspecified part of unspecified lower leg with fat layer exposed Non-pressure chronic ulcer of unspecified part of unspecified lower leg with necrosis of muscle Non-pressure chronic ulcer of unspecified part of unspecified lower leg with necrosis of muscle Non-pressure chronic ulcer of unspecified part of unspecified lower leg with necrosis of bone Non-pressure chronic ulcer of unspecified part of unspecified lower leg with necrosis of bone Non-pressure chronic ulcer of unspecified
√5 %			Non-pres unspecifi L97.801 L97.802 L97.803	of left foot with unspecified severity onic ulcer of other part of lower leg soure chronic ulcer of other part of ied lower leg Non-pressure chronic ulcer of other part of unspecified lower leg limited to breakdown of skin Non-pressure chronic ulcer of other part of unspecified lower leg with fat layer exposed Non-pressure chronic ulcer of other part of unspecified lower leg with necrosis of muscle Non-pressure chronic ulcer of other part of unspecified lower leg with necrosis of bone		n-pressure chro 7.90 Non-press unspecific L97.901 L97.902 L97.903 L97.904 L97.905	of left lower leg with unspecified severity nic ulcer of unspecified part of lower leg sure chronic ulcer of unspecified part of ed lower leg Non-pressure chronic ulcer of unspecified part of unspecified lower leg limited to breakdown of skin Non-pressure chronic ulcer of unspecified part of unspecified lower leg with fat layer exposed Non-pressure chronic ulcer of unspecified part of unspecified lower leg with necrosis of muscle Non-pressure chronic ulcer of unspecified part of unspecified lower leg with Non-pressure chronic ulcer of unspecified part of unspecified lower leg with necrosis of bone
√5 °			SSURE Chro Non-pres unspecifi L97.801 L97.802 L97.803 L97.804	of left foot with unspecified severity onic ulcer of other part of lower leg sure chronic ulcer of other part of ied lower leg Non-pressure chronic ulcer of other part of unspecified lower leg limited to breakdown of skin Non-pressure chronic ulcer of other part of unspecified lower leg with fat layer exposed Non-pressure chronic ulcer of other part of unspecified lower leg with necrosis of muscle Non-pressure chronic ulcer of other part of unspecified lower leg with necrosis of muscle Non-pressure chronic ulcer of other part of unspecified lower leg with necrosis of unspecified lower leg with muscle involvement without evidence of necrosis Non-pressure chronic ulcer of other part of unspecified lower leg with muscle involvement without evidence of unspecified lower leg with bone involvement without evidence of		n-pressure chro 7.90 Non-press unspecific L97.901 L97.902 L97.903 L97.904 L97.905	of left lower leg with unspecified severity inculcer of unspecified part of lower leg sure chronic ulcer of unspecified part of ed lower leg Non-pressure chronic ulcer of unspecified part of unspecified lower leg limited to breakdown of skin Non-pressure chronic ulcer of unspecified part of unspecified lower leg with fat layer exposed Non-pressure chronic ulcer of unspecified part of unspecified lower leg with necrosis of muscle Non-pressure chronic ulcer of unspecified part of unspecified lower leg with necrosis of bone Non-pressure chronic ulcer of unspecified part of unspecified lower leg with muscle involvement without evidence of necrosis Non-pressure chronic ulcer of unspecified part of unspecified lower leg with muscle involvement without evidence of necrosis
√5 %			ssure chro Non-pres unspecifi L97.801 L97.802 L97.803 L97.804 L97.805	of left foot with unspecified severity nic ulcer of other part of lower leg sure chronic ulcer of other part of ied lower leg lower leg limited to breakdown of skin Non-pressure chronic ulcer of other part of unspecified lower leg with fat layer exposed Non-pressure chronic ulcer of other part of unspecified lower leg with necrosis of muscle Non-pressure chronic ulcer of other part of unspecified lower leg with necrosis of muscle Non-pressure chronic ulcer of other part of unspecified lower leg with necrosis of bone Non-pressure chronic ulcer of other part of unspecified lower leg with muscle involvement without evidence of necrosis Non-pressure chronic ulcer of other part of unspecified lower leg with bone involvement without evidence of necrosis Non-pressure chronic ulcer of other part of unspecified lower leg with bone involvement without evidence of necrosis		n-pressure chro 7.90 Non-press unspecific L97.901 L97.902 L97.903 L97.904 L97.905 L97.906 L97.906	of left lower leg with unspecified severity nic ulcer of unspecified part of lower leg sure chronic ulcer of unspecified part of ed lower leg Non-pressure chronic ulcer of unspecified part of unspecified lower leg limited to breakdown of skin Non-pressure chronic ulcer of unspecified part of unspecified lower leg with fat layer exposed Non-pressure chronic ulcer of unspecified part of unspecified lower leg with necrosis of muscle Non-pressure chronic ulcer of unspecified part of unspecified lower leg with necrosis of bone Non-pressure chronic ulcer of unspecified part of unspecified lower leg with muscle involvement without evidence of necrosis Non-pressure chronic ulcer of unspecified part of unspecified lower leg with bone involvement without evidence of necrosis Non-pressure chronic ulcer of unspecified part of unspecified lower leg with bone involvement without evidence of necrosis Non-pressure chronic ulcer of unspecified part of unspecified lower leg with bone involvement without evidence of necrosis Non-pressure chronic ulcer of unspecified part of unspecified lower leg with one involvement without evidence of unspecified lower leg with one involvement without evidence of unspecified lower leg with one involvement without evidence of unspecified lower leg with one involvement without evidence of unspecified lower leg with other
√5° 1			ssure chro Non-pres unspecifi L97.801 L97.802 L97.803 L97.804 L97.805	of left foot with unspecified severity onic ulcer of other part of lower leg sure chronic ulcer of other part of ied lower leg lower leg limited to breakdown of skin Non-pressure chronic ulcer of other part of unspecified lower leg limited to breakdown of skin Non-pressure chronic ulcer of other part of unspecified lower leg with fax layer exposed Non-pressure chronic ulcer of other part of unspecified lower leg with necrosis of muscle Non-pressure chronic ulcer of other part of unspecified lower leg with necrosis of bone Non-pressure chronic ulcer of other part of unspecified lower leg with muscle involvement without evidence of necrosis Non-pressure chronic ulcer of other part of unspecified lower leg with bone involvement without evidence of necrosis Non-pressure chronic ulcer of other part of unspecified lower leg with other specified severity Non-pressure chronic ulcer of other part of unspecified lower leg with other specified severity Non-pressure chronic ulcer of other part of unspecified severity Non-pressure chronic ulcer of other part of unspecified lower leg with unspecified		n-pressure chro 7.90 Non-press unspecific L97.901 L97.902 L97.903 L97.904 L97.905 L97.906 L97.908 L97.908	of left lower leg with unspecified severity inculcer of unspecified part of lower leg sure chronic ulcer of unspecified part of ed lower leg Non-pressure chronic ulcer of unspecified part of unspecified lower leg limited to breakdown of skin Non-pressure chronic ulcer of unspecified part of unspecified lower leg with fat layer exposed Non-pressure chronic ulcer of unspecified part of unspecified lower leg with necrosis of muscle Non-pressure chronic ulcer of unspecified part of unspecified lower leg with necrosis of bone Non-pressure chronic ulcer of unspecified part of unspecified lower leg with muscle involvement without evidence of necrosis Non-pressure chronic ulcer of unspecified part of unspecified lower leg with bone involvement without evidence of necrosis Non-pressure chronic ulcer of unspecified part of unspecified lower leg with bone involvement without evidence of necrosis Non-pressure chronic ulcer of unspecified part of unspecified lower leg with other specified severity Non-pressure chronic ulcer of unspecified part of unspecified lower leg with other specified severity Non-pressure chronic ulcer of unspecified part of unspecified lower leg with other specified severity
√5°	√ 6th		L97.805 L97.808 L97.808 L97.808 L97.808 L97.808 L97.809 Non-pres	of left foot with unspecified severity nic ulcer of other part of lower leg sure chronic ulcer of other part of ied lower leg Non-pressure chronic ulcer of other part of unspecified lower leg limited to breakdown of skin Non-pressure chronic ulcer of other part of unspecified lower leg with fat layer exposed Non-pressure chronic ulcer of other part of unspecified lower leg with necrosis of muscle Non-pressure chronic ulcer of other part of unspecified lower leg with necrosis of bone Non-pressure chronic ulcer of other part of unspecified lower leg with muscle involvement without evidence of necrosis Non-pressure chronic ulcer of other part of unspecified lower leg with bone involvement without evidence of necrosis Non-pressure chronic ulcer of other part of unspecified lower leg with other specified severity Non-pressure chronic ulcer of other part of unspecified lower leg with other specified severity Non-pressure chronic ulcer of other part of unspecified lower leg with unspecified severity Surre chronic ulcer of other part of unspecified lower leg with unspecified severity Surre chronic ulcer of other part of unspecified lower leg with unspecified severity		n-pressure chro 7.90 Non-pressurs pecific L97.901 L97.902 L97.903 L97.904 L97.905 L97.906 L97.908 L97.909 7.91 Non-press	of left lower leg with unspecified severity ic ulcer of unspecified part of lower leg sure chronic ulcer of unspecified part of ed lower leg of unspecified lower leg limited to breakdown of skin Non-pressure chronic ulcer of unspecified part of unspecified lower leg limited to breakdown of skin Non-pressure chronic ulcer of unspecified part of unspecified lower leg with fat layer exposed Non-pressure chronic ulcer of unspecified part of unspecified lower leg with necrosis of muscle Non-pressure chronic ulcer of unspecified part of unspecified lower leg with necrosis of bone Non-pressure chronic ulcer of unspecified part of unspecified lower leg with muscle involvement without evidence of necrosis Non-pressure chronic ulcer of unspecified part of unspecified lower leg with bone involvement without evidence of necrosis Non-pressure chronic ulcer of unspecified part of unspecified lower leg with other specified severity Non-pressure chronic ulcer of unspecified part of unspecified lower leg with other specified severity Non-pressure chronic ulcer of unspecified part of unspecified lower leg with unspecified severity Sure chronic ulcer of unspecified part of unspecified lower leg with unspecified severity
√5°	√ 6th	L97.80	L97.805 L97.808 L97.808 L97.808 L97.808 L97.808 L97.808 L97.809 Non-presiower legiower legiower legioner	of left foot with unspecified severity nic ulcer of other part of lower leg sure chronic ulcer of other part of ied lower leg lower leg limited to breakdown of skin Non-pressure chronic ulcer of other part of unspecified lower leg with fat layer exposed Non-pressure chronic ulcer of other part of unspecified lower leg with necrosis of muscle Non-pressure chronic ulcer of other part of unspecified lower leg with necrosis of muscle Non-pressure chronic ulcer of other part of unspecified lower leg with mecrosis of bone Non-pressure chronic ulcer of other part of unspecified lower leg with muscle involvement without evidence of necrosis Non-pressure chronic ulcer of other part of unspecified lower leg with bone involvement without evidence of necrosis Non-pressure chronic ulcer of other part of unspecified lower leg with other specified severity Non-pressure chronic ulcer of other part of unspecified lower leg with unspecified severity Source chronic ulcer of other part of unspecified lower leg with unspecified severity Source chronic ulcer of other part of unspecified lower leg with unspecified severity Source chronic ulcer of other part of unspecified severity Source chronic ulcer of other part of unspecified lower leg with unspecified severity	L97	n-pressure chro 7.90 Non-press unspecific L97.901 L97.902 L97.903 L97.904 L97.905 L97.906 L97.908 L97.909 7.91 Non-press right lower	of left lower leg with unspecified severity nic ulcer of unspecified part of lower leg sure chronic ulcer of unspecified part of ed lower leg sure chronic ulcer of unspecified part of unspecified part of unspecified lower leg limited to breakdown of skin Non-pressure chronic ulcer of unspecified part of unspecified lower leg with fat layer exposed Non-pressure chronic ulcer of unspecified part of unspecified lower leg with necrosis of muscle Non-pressure chronic ulcer of unspecified part of unspecified lower leg with necrosis of bone Non-pressure chronic ulcer of unspecified part of unspecified lower leg with muscle involvement without evidence of necrosis Non-pressure chronic ulcer of unspecified part of unspecified lower leg with bone involvement without evidence of necrosis Non-pressure chronic ulcer of unspecified part of unspecified lower leg with bone involvement without evidence of necrosis Non-pressure chronic ulcer of unspecified part of unspecified lower leg with other specified severity Non-pressure chronic ulcer of unspecified part of unspecified lower leg with unspecified severity Sure chronic ulcer of unspecified part of unspecified lower leg with unspecified severity Sure chronic ulcer of unspecified part of er leg
√5 °	√ 6th	L97.80	L97.805 L97.808 L97.808 L97.808 L97.808 L97.808 L97.808 L97.809 Non-presiower legiower legiower legioner	of left foot with unspecified severity nic ulcer of other part of lower leg sure chronic ulcer of other part of ied lower leg Non-pressure chronic ulcer of other part of unspecified lower leg limited to breakdown of skin Non-pressure chronic ulcer of other part of unspecified lower leg with fat layer exposed Non-pressure chronic ulcer of other part of unspecified lower leg with necrosis of muscle Non-pressure chronic ulcer of other part of unspecified lower leg with necrosis of bone Non-pressure chronic ulcer of other part of unspecified lower leg with muscle involvement without evidence of necrosis Non-pressure chronic ulcer of other part of unspecified lower leg with bone involvement without evidence of necrosis Non-pressure chronic ulcer of other part of unspecified lower leg with other specified severity Non-pressure chronic ulcer of other part of unspecified lower leg with other specified severity Non-pressure chronic ulcer of other part of unspecified lower leg with unspecified severity Surre chronic ulcer of other part of unspecified lower leg with unspecified severity Surre chronic ulcer of other part of unspecified lower leg with unspecified severity	L97	n-pressure chro 7.90 Non-press unspecific L97.901 L97.902 L97.903 L97.904 L97.905 L97.906 L97.908 L97.909 7.91 Non-press right lowe L97.911	of left lower leg with unspecified severity ic ulcer of unspecified part of lower leg sure chronic ulcer of unspecified part of ed lower leg of unspecified lower leg limited to breakdown of skin Non-pressure chronic ulcer of unspecified part of unspecified lower leg limited to breakdown of skin Non-pressure chronic ulcer of unspecified part of unspecified lower leg with fat layer exposed Non-pressure chronic ulcer of unspecified part of unspecified lower leg with necrosis of muscle Non-pressure chronic ulcer of unspecified part of unspecified lower leg with necrosis of bone Non-pressure chronic ulcer of unspecified part of unspecified lower leg with muscle involvement without evidence of necrosis Non-pressure chronic ulcer of unspecified part of unspecified lower leg with bone involvement without evidence of necrosis Non-pressure chronic ulcer of unspecified part of unspecified lower leg with other specified severity Non-pressure chronic ulcer of unspecified part of unspecified lower leg with other specified severity Non-pressure chronic ulcer of unspecified part of unspecified lower leg with unspecified severity Sure chronic ulcer of unspecified part of unspecified lower leg with unspecified severity
√5° \	√ 6th	L97.80	L97.805 L97.806 L97.809 Non-president L97.808 L97.808 L97.809 Non-president L97.811	of left foot with unspecified severity onic ulcer of other part of lower leg sure chronic ulcer of other part of ied lower leg Non-pressure chronic ulcer of other part of unspecified lower leg limited to breakdown of skin Non-pressure chronic ulcer of other part of unspecified lower leg with fat layer exposed Non-pressure chronic ulcer of other part of unspecified lower leg with necrosis of muscle Non-pressure chronic ulcer of other part of unspecified lower leg with necrosis of muscle Non-pressure chronic ulcer of other part of unspecified lower leg with necrosis of unspecified lower leg with muscle involvement without evidence of necrosis Non-pressure chronic ulcer of other part of unspecified lower leg with bone involvement without evidence of necrosis Non-pressure chronic ulcer of other part of unspecified lower leg with other specified severity Non-pressure chronic ulcer of other part of unspecified lower leg with unspecified severity Non-pressure chronic ulcer of other part of unspecified lower leg with unspecified severity Non-pressure chronic ulcer of other part of unspecified lower leg with unspecified severity Non-pressure chronic ulcer of other part of unspecified lower leg with unspecified severity Non-pressure chronic ulcer of other part of unspecified lower leg with unspecified severity Non-pressure chronic ulcer of other part of unspecified lower leg with unspecified severity Non-pressure chronic ulcer of other part of unspecified lower leg with unspecified severity Non-pressure chronic ulcer of other part of unspecified lower leg with unspecified severity	L97	n-pressure chro 7.90 Non-pressurs pecific L97.901 L97.902 L97.903 L97.904 L97.905 L97.906 L97.908 L97.909 7.91 Non-pressight lows L97.911 L97.912	of left lower leg with unspecified severity ic ulcer of unspecified part of lower leg sure chronic ulcer of unspecified part of ed lower leg Non-pressure chronic ulcer of unspecified part of unspecified lower leg limited to breakdown of skin Non-pressure chronic ulcer of unspecified part of unspecified lower leg with fat layer exposed Non-pressure chronic ulcer of unspecified part of unspecified lower leg with necrosis of muscle Non-pressure chronic ulcer of unspecified part of unspecified lower leg with necrosis of bone Non-pressure chronic ulcer of unspecified part of unspecified lower leg with muscle involvement without evidence of necrosis Non-pressure chronic ulcer of unspecified part of unspecified lower leg with bone involvement without evidence of necrosis Non-pressure chronic ulcer of unspecified part of unspecified lower leg with bone involvement without evidence of necrosis Non-pressure chronic ulcer of unspecified part of unspecified lower leg with other specified severity Non-pressure chronic ulcer of unspecified part of unspecified lower leg with unspecified severity Son-pressure chronic ulcer of unspecified part of unspecified lower leg with unspecified severity Son-pressure chronic ulcer of unspecified part of unspecified lower leg with unspecified severity Son-pressure chronic ulcer of unspecified part of unspecified lower leg with unspecified severity Son-pressure chronic ulcer of unspecified part of unspecified lower leg with unspecified severity Son-pressure chronic ulcer of unspecified part of unspecified lower leg with unspecified severity Son-pressure chronic ulcer of unspecified part of unspecified lower leg with unspecified severity Son-pressure chronic ulcer of unspecified part of unspecified lower leg with unspecified severity Son-pressure chronic ulcer of unspecified part of unspecified lower leg with unspec

1007

CD-10	-CM	2025			(Chapter 19. Injury, Poisoning and Certai	n Other Cor	nsequer	nces of Ex	ternal Ca	uses 506-506.306
√∆th	SØ6	Intrac	ranial in	iurv					√7th	SØ6 1X9	Traumatic cerebral edema with loss of
V -	300			juiy					V 1	390.1A3	consciousness of unspecified
		NOT	1 E 7t	:h char	acters	D and S do not apply to codes in category					duration
			SØ	6 with	6th	haracter 7 – death due to brain injury prior	4-11	cac 2	D:((
						onsciousness, or 8 – death due to other cause	√5 th	506.2	Diffuse t	traumatic	brain injury
				_	_				Diffuse	axonal br	ain injury
			þi	101 101	legali	ing consciousness.					de, if applicable, for traumatic brain
		INCL	UDES tr	aumat	ic bra	in injury					or herniation (SØ6.A-)
		Code	also any	associa	ated:						* *
			en wound			X1 _\			EXCLUDE	si traui	matic diffuse cerebral edema (SØ6.1X-)
			ull fractur			, i.)			AHA: 2	020,3Q,46	
						di antala de di danetti cantala a come a canteixa.		√6th	SØ6.2X	Diffuse t	raumatic brain injury
						olicable, to identify mild neurocognitive					Diffuse traumatic brain injury without
						vn physiological condition (FØ6.7-)			V 1	300.2AU	loss of consciousness
		EXCL	JDES 1 h	ead injı	ury No	OS (SØ9.9Ø)			/=/-	cac ava	
		AHA	:2022,4Q	,42-45;	2017	4Q,25; 2017,1Q,42; 2015,3Q,37			√ /™	300.2X I	Diffuse traumatic brain injury with loss of consciousness of 30 minutes or
		TIP:	Do not ass	ign Z87	7.820 I	Personal history of traumatic brain injury, when					less ED
		resid	ual condi	tions pe	ersist	after an intracranial injury. The codes for the					_
		resid	ual condit	ions sh	ould l	be first listed, followed by a code from category					Diffuse traumatic brain injury with brief
		S06 ı	using seve	nth ch	aracte	er S to identify sequelae.			_		loss of consciousness
		The	annronr	iata 7tk	h chai	racter is to be added to each code from			√7 th	SØ6.2X2	Diffuse traumatic brain injury with loss
					Citai	acter is to be added to each code from					of consciousness of 31 minutes to 59
			egory SØ6								minutes
			initial en						√7 th	SØ6.2X3	Diffuse traumatic brain injury with loss
		D	subsequ	ent end	count	er					of consciousness of 1 hour to 5 hours 59
		S	sequela								minutes
	√5th	SØ6 Ø	Concus	sion					√7th	SØ6.2X4	Diffuse traumatic brain injury with loss
		220.0									of consciousness of 6 hours to 24
				notio ce							hours
			EXCLUL	IES 1		ssion with other intracranial injuries classified			√7 th	SØ6.2X5	Diffuse traumatic brain injury with loss
					i	n subcategories SØ6.1- to SØ6.6-, and SØ6.81-					of consciousness greater than 24 hours
					t	o SØ6.89-, code to specified intracranial injury	1				with return to pre-existing conscious
			AHA:	2016,40	Q,67-6	58					levels
		√6th	SØ6.ØX	Conc	cussic	on .			√7th	SØ6 2X6	Diffuse traumatic brain injury with loss
										300.2A0	of consciousness greater than 24 hours
			√ /t	306.	שאש	Concussion without loss of					without return to pre-existing conscious
						consciousness	1				level with patient surviving
			√7 ^t	SØ6.	ØX1	Concussion with loss of consciousness of			(7th	SØ6 2V7	Diffuse traumatic brain injury with loss
						30 minutes or less			V 1	300.ZA	of consciousness of any duration with
						Concussion with brief loss of consciousness					death due to brain injury prior to
			√7 ^t	SØ6.	ØXA	Concussion with loss of consciousness					regaining consciousness
						status unknown			/7th	cae avo	
						Concussion NOS			V 1	300.210	Diffuse traumatic brain injury with loss of consciousness of any duration with
			√7t	SØ6.	ØX9	Concussion with loss of consciousness of					death due to other cause prior to
				-		unspecified duration					
	√5 th	SØ6 1	Trauma	tic car	ehra				4-0	CGC 2VA	
		550							√ / tii	500.2XA	Diffuse traumatic brain injury with loss
						cerebral edema		>			of consciousness status unknown
						rebral edema			4-0	cac ava	Diffuse traumatic brain injury NOS
						2015,1Q,12-13			√ /th	506.2X9	Diffuse traumatic brain injury with loss
		$\sqrt{6}$ th	SØ6.1X	Trau	mati	c cerebral edema					of consciousness of unspecified
			√7t	SØ6.	1XØ	Traumatic cerebral edema without loss	_				duration
						of consciousness ED	√5 th	SØ6.3	Focal tra	numatic b	rain injury
			√7t	SØ6.	1X1	Traumatic cerebral edema with loss of			Use ad	ditional co	de, if applicable, for traumatic brain
				5500		consciousness of 30 minutes or less			cc	mpression	or herniation (SØ6.A-)
						Traumatic cerebral edema with brief loss			EXCLUDE		condition classifiable to SØ6.4-SØ6.6
						of consciousness				,	condition classifiable to SØ6.4-SØ6.6◀
				car	1V2				13/1/3/10/1/	. ,	
			√7 ^t	306.	177	Traumatic cerebral edema with loss of consciousness of 31 minutes to 59					cerebral edema (SØ6.1)
											2019,3Q,35; 2015,1Q,12-13
		1		Control	1 V 2	- Initiates		√6th	SØ6.3Ø	Unspecif	ied focal traumatic brain injury
		,	V7!	506.	1/3	Traumatic cerebral edema with loss of			$\sqrt{7}$ th	SØ6.3ØØ	Unspecified focal traumatic brain injury
						consciousness of 1 hour to 5 hours 59					without loss of consciousness
					434-	minutes ED			√7 th	SØ6.3Ø1	Unspecified focal traumatic brain injury
			√7 ^t	SØ6.	1X4	Traumatic cerebral edema with loss of					with loss of consciousness of 30 minutes
						consciousness of 6 hours to 24					or less
						hours					Unspecified focal traumatic brain injury
			√7 ^t	SØ6.	1X5	Traumatic cerebral edema with loss of					with brief loss of consciousness
						consciousness greater than 24 hours with			/7th	CAC 242	
						return to pre-existing conscious			V 1	300.302	Unspecified focal traumatic brain injury with loss of consciousness of 31 minutes
						level 🖽					to 59 minutes
			√7 ^t	SØ6.	1X6	Traumatic cerebral edema with loss of			4-0		
						consciousness greater than 24 hours			√ /th	506.303	Unspecified focal traumatic brain injury
						without return to pre-existing conscious					with loss of consciousness of 1 hour to 5
						level with patient surviving			_		ilouis 55 illiliutes
			√7t	SØ6.	1X7	Traumatic cerebral edema with loss of			√7 th	506.304	Unspecified focal traumatic brain injury
						consciousness of any duration with death					with loss of consciousness of 6 hours to
						due to brain injury prior to regaining					24 hours
						consciousness			√7th	SØ6.3Ø5	Unspecified focal traumatic brain injury
			√7t	SØ6.	1X8	Traumatic cerebral edema with loss of					with loss of consciousness greater than
						consciousness of any duration with death					24 hours with return to pre-existing
						due to other cause prior to regaining					conscious level
						consciousness			√7th	SØ6.3Ø6	Unspecified focal traumatic brain injury
			√7 ^t	SØ6.	1XA	Traumatic cerebral edema with loss of					with loss of consciousness greater than
						consciousness status unknown					24 hours without return to pre-existing
						Traumatic cerebral edema NOS					conscious level with patient
											surviving

Appendix D: Skilled Nursing Facility Patient-Driven Payment Mode

Skilled Nursing Facility Patient-Driven Payment Model

Payment Calculation Under PDPM

Payment under the Skilled Nursing Facility Patient-Driven Payment Model (PDPM) is based on the sum of six payment components. These include the following:

- Physical therapy
- · Occupational therapy
- Speech-language pathology
- Nursing
- · Nontherapy ancillary
- · Noncase-mix

The first five components are case-mix adjusted to capture the varied needs and characteristics of a resident's care. The sixth component is a noncase-mix component that covers utilization of resources that do not fluctuate according to patient characteristics.

The payment for each component is calculated by multiplying the case-mix index (CMI) for the resident's group, first by the component federal base payment rate, then by the specific day in the variable per diem adjustment schedule, when applicable. Additionally, for residents with HIV/AIDS indicated on their claim, the nursing portion of payment is multiplied by 1.18. These payments are then added, along with the noncase-mix component payment rate, to create a resident's total SNF PPS per diem rate under the PDPM.

Functional and Cognitive Scoring Under PDPM

Functional status, the ability to conduct certain activities, and cognitive function, the presence or absence of any sort of impairment in cognition, are two important patient characteristics for assessing the care needs of a resident. In the PDPM, this information is calculated using data from section GG of the Minimum Data Set (MDS) 3.0 which offers standardized, comprehensive measures of functional status and therapy needs. Functional scores are calculated for the physical therapy, occupational therapy, and nursing components.

Cognitive scores are used in the calculation of the SLP component. The PDPM Cognitive Score is based on the Cognitive Function Scale (CFS), which combines scores from a Brief Interview for Mental Status (BIMS) score and Cognitive Performance Scale (CPS) score.

Physical Therapy and Occupational Therapy Components

Both the physical therapy (PT) and occupational therapy (OT) components use a resident's PDPM clinical category and the resident's functional status to assign a resident to a PT/OT case-mix group (CMG).

PDPM Clinical Categories

SNF residents are classified based on the primary diagnosis for the SNF stay, using item 10020 on the MDS 3.0. The clinical classification may then be adjusted when the resident received a surgical intervention during the preceding hospital stay associated with that diagnosis. The provider must indicate the type of surgical procedure performed by selecting, as necessary, a surgical procedure category within item J2100 on the MDS 3.0. If the resident d not receive a related surgical procedure during the prior hospital stay, the resident may be categorized into a nonsurgical clinical category. Based on the provisions outlined above, the resident is classified into one of the following 10 clinical categories:

Surgical category:

- Major Joint Replacement or Spinal Surgery
- · Nonorthopaedic Surgery
- Orthopedic Surgery (Except Major Joint Replacement or Spinal Surgery)

Nonsurgical category:

- Acute Neurologic
- Nonsurgical Orthopedic/Musculoskeletal
- Medical Management
- · Acute Infections
- Cancer
- · Pulmonary
- · Cardiovascular and Coagulations

Collapsed Clinical Categories for PT and OT

Once CMS identified the default clinical categories as those being generally predictive of resource utilization in a SNF, they then undertook the necessary work to identify those categories predictive of PT and OT costs specifically. CMS found that the 10 inpatient clinical categories could be collapsed into four clinical categories, which predict varying degrees of PT and OT costs (see table 1).

Table 1. Collapsed Clinical Categories for PT and OT Classification

PDPM Clinical Category	Collapsed PT and OT Clinical Category
Major Joint Replacement or Spinal Surgery	Major Joint Replacement or Spinal Surgery
Non-Orthopedic Surgery Acute Neurologic	Non-Orthopedic Surgery and Acute Neurologic
Non-Surgical Orthopedic/Musculoskeletal Orthopedic Surgery (Except Major Joint Replacement or Spinal Surgery)	Other Orthopedic
Medical Management Acute Infections Cancer Pulmonary Cardiovascular and Coagulations	Medical Management

Functional Score for PT and OT

Regression analyses demonstrated that the resident's functional status is also predictive of PT and OT costs in addition to the resident's initial clinical categorization. CMS constructed a new functional score for PT and OT payment based on the newer, IMPACT Act compliant items from section GG of the MDS 3.0 (see table 2).

Table 2. Section GG Items Included in PT and OT Functional Measure

and a state of the							
Section GG Item Number	Section GG Item Description						
GG0130A	Self-care: Eating						
GG0130B	Self-care: Oral hygiene						
GG0130C	Self-care: Toileting hygiene						
GG0170B	Mobility: Sit to lying						
GG0170C	Mobility: Lying to sitting on side of bed						
GG0170D	Mobility: Sit to stand						
GG0170E	Mobility: Chair/bed-to-chair transfer						
GG1070F	Mobility: Toilet transfer						
GG0170I	Mobility: Walk 10 feet						
GG0170J	Mobility: Walk 50 feet with 2 turns						
GG0170K	Mobility: Walk 150 feet						

PT and OT Case-Mix Groups

Under the PDPM, all residents are classified into one and only one of the 16 PT and OT case-mix groups for each of the two components.

These groups classify residents based on the two resident characteristics shown to be most predictive of PT and OT utilization: Clinical category and function score. CMS believes that these PT and OT case-mix groups better reflect relative resource use of clinically relevant resident subpopulations and therefore provide for more appropriate payment under the SNF PPS.

PT and OT case-mix classification groups:

TA, TB, TC, TD, TE, TF, TG, TH, TI, TJ, TK, TL, TM, TN, TO, TP

Speech-Language Pathology Component

The speech-language pathology (SLP) component uses the resident's PDPM clinical category, cognitive function, the presence of an SLP-related comorbidity, and the presence of a swallowing disorder or mechanically altered diet to assign a resident to an SLP CMG.

PDPM Clinical Categories

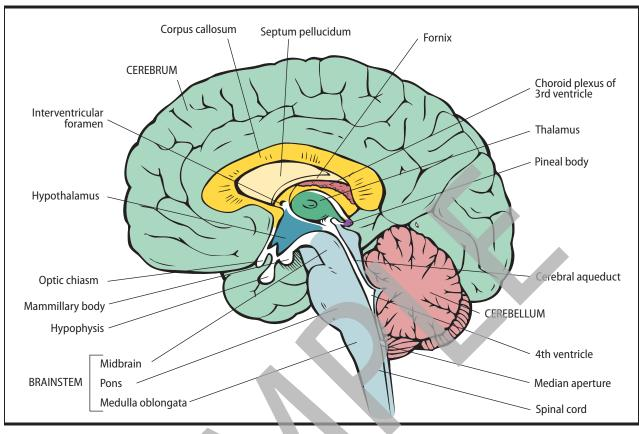
CMS found only one clinical category predictive of increased SLP costs; the above criteria can be captured only if a resident is classified to the Acute Neurologic clinical category.

20 – Appendixes ICD-10-CM 2025

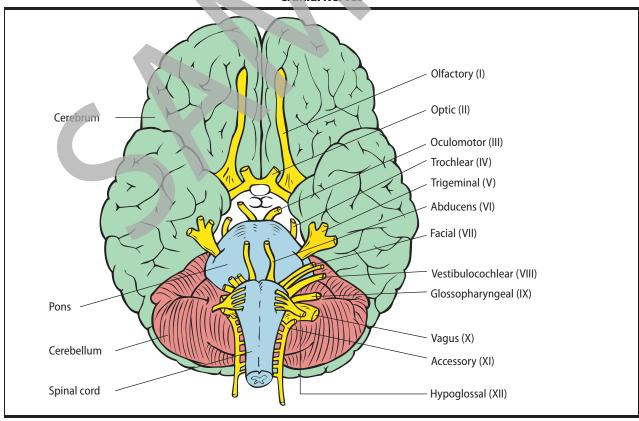
ICD-10-CM 2025

Chapter 6. Diseases of the Nervous System (GØØ-G99)

Brain



Cranial Nerves



ICD-10-CM 2025 Illustrations—9